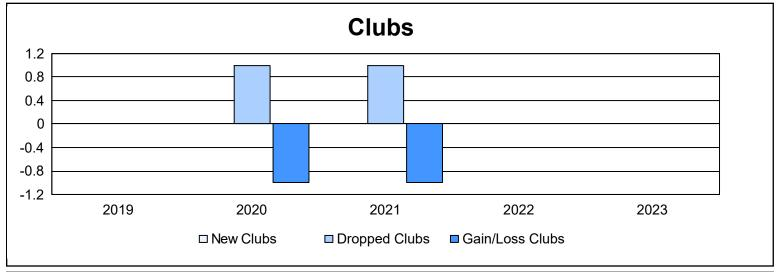
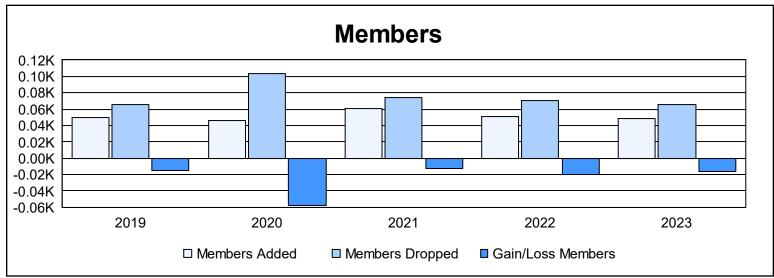
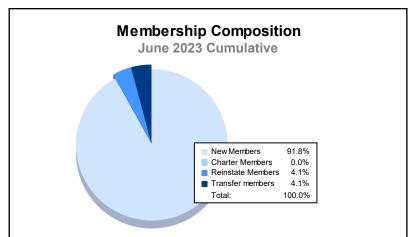
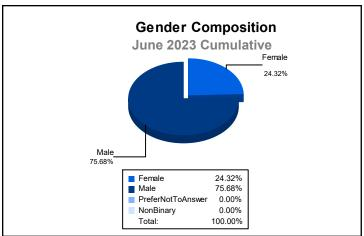
District 38 O As of June 2023 Cumulative

Year	New Clubs	Dropped Clubs	Gain/ Loss Clubs	New Members	Charter Members	Reinstate Members	Transfer Members	Total Member Added	Total Members Dropped	Gain/ Loss Members
2018-2019	0	0	0	46	0	2	2	50	65	-15
2019-2020	0	1	-1	39	0	7	0	46	104	-58
2020-2021	0	1	-1	58	0	1	2	61	74	-13
2021-2022	0	0	0	48	0	1	2	51	71	-20
2022-2023	0	0	0	45	0	2	2	49	65	-16
Average	0	0	0	47	0	3	2	51	76	-24









MBR0065 Page 2 of 2 8/7/2023 3:45:28PM